











CAADP-XP4 MEL SYSTEM

Futhi Magagula Programme Officer







CAADP-XP4 MEL System









Outcome 1.2

Level of capacity improvement of national partner institutions to achieve the targeted outcomes

Milestone>	Baseline	Year 1, 2020	Year 2, 2021	Year 3, 2022	Year 4, 2023	
	0.53	0.53	0.53	0.6	0.7	
<u>Year 3, 2022</u> ~ <u>Section 1</u>	elect Report Achieve	ement: Achievement	Cummulative Achievement:	Cummulative	Progress: NaN%	
Technical Capability	Organizational	capability	Fiduciary capability	١	MEL Capability	
TechCap	OrgCap		FidcCap		MELCap	
Enter the name of	the national partner institutio	n (required)			Send questionnaire	
Planned activities for the curren		Enter your planned activities for the year on this indicator				
Achievement comments for the	current year	Enter your comments on this indicator				
Cummulative achievement com	ments Enter your com	ments on this indicator				

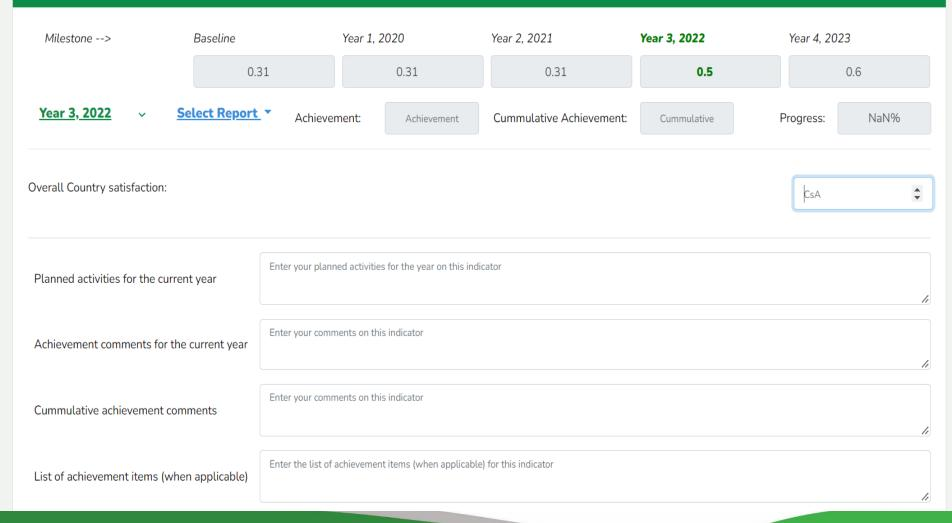






Outcome 1.5

Level of countries' satisfaction of the support provided by the five organizations









Outcome 2.1

Proportion of countries that benefited from Fora technical advice and are developing functional mechanisms for strengthening prioritization, coherence and governance of climate-relevant research, innovation and advisory services

Milestone>	Baseline	Year 1, 2020	Year 2, 2021	Year 3, 2022	Year 4, 2023	
	0.5	0.5	0.6	0.7	0.8	
<u>Year 3, 2022</u> ~ <u>Se</u>	elect Report Achieve	ment: Achievement	Cummulative Achievement:	Cummulative F	Progress: NaN%	
Total number of countries that have received support and have used the knowledge to develop mechanisms for strengthening prioritization, coherence and governance of climate-relevant research, innovation and advisory services:						
Total number of countries that have received support with a view to use the knowledge to develop mechanisms for strengthening prioritization, coherence and governance of climate-relevant research, innovation and advisory services:						
Planned activities for the curren		Enter your planned activities for the year on this indicator				
Achievement comments for the		Enter your comments on this indicator				
Cummulative achievement com		nents on this indicator			1.	

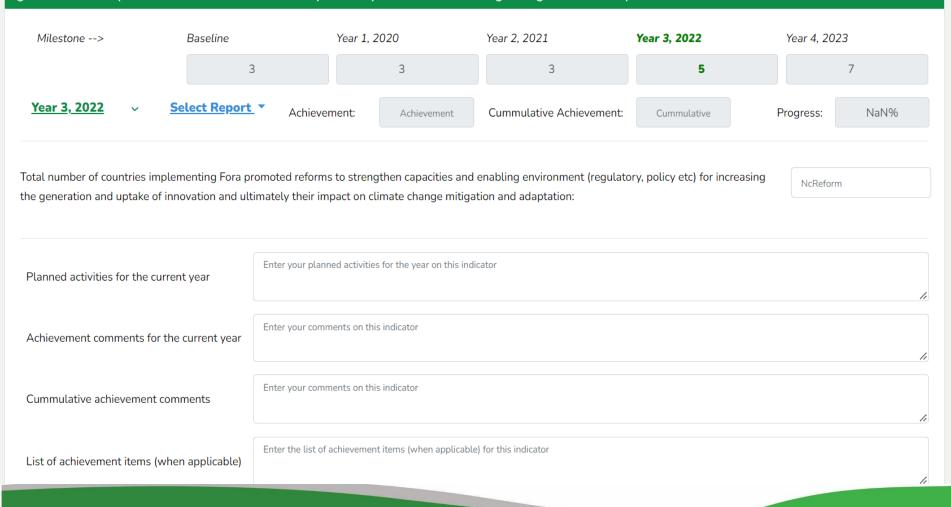






Outcome 2.2

Number of countries implementing Fora promoted reforms to strengthen capacities and enabling environment (regulatory, policy etc) for increasing the generation and uptake of innovation and ultimately their impact on climate change mitigation and adaptation









Output 2.2

Number of relevant partner institutions influenced through periodic meetings on Climate Smart Alliances (CSA)

Milestone> Baseline		Year 1, 2020	Year 2, 2021	Year 3, 2022	Year 4, 2023	
)	0	2	5	10	
Year 3, 2022 v Select Report	- X Achievem	ent: 7	Cummulative Achievement:	7	Progress: 100%	
Total number of partners attended a meeting:					4	
Total number of partners institutions have inclu	ded or implement	ted CSA in their Policy, Strate	egy, Programs, or Project:		7	
Number of Gender and Youth related partners i	nstitutions have ir	ncluded or implemented CSA	in their Policy, Strategy, Progra	ams, or Project:	0	
	2.1.2 Convene	poviodie mootings with includ	ive avieting Climate Smart Alli	page (CCA) and platform	a to discuss machanisms for	A
Planned activities for the current year	2.1.2 Convene periodic meetings with inclusive existing Climate Smart Alliances (CSA) and platforms to discuss mechanisms for improvement and impact					
i. 4 countries Eswatini, Mozambique, Tanzania and Zambia Focal Points attended the FARA CSA Continental Conference. Achievement comments for the current year ii. The mapping of CSA study showed that the 7 CAADP-XP4 countries are implementing CSA initiatives and mainstreamed CSA In their Policies, Strategies, Programmes, or Projects.					•	







Comprehensive Africa Agriculture Development Programme (CAADP) - 2011

Is an Agenda 2063 continental initiative that aims to help African countries eliminate hunger and reduce poverty by raising economic growth through agriculture-led development









THE FOUR PILLARS OF CAADP

- Pillar I: Improve natural resources management and utilization;
- **Pillar II:** Improve rural infrastructure, market access, and trade capacities;
- Pillar III: Enhance food security and improve disaster risk management; and
- **Pillar IV:** Improve the agricultural research and extension system.







Malabo Declaration on Accelerated Agricultural Growth and Transformation for Shared Prosperity and Improved Livelihoods - 2014

Is a set of new goals showing a more targeted approach to achieve the agricultural vision for the continent which is shared prosperity and improved livelihoods







MALABO DECLARATION COMMITMENTS

Halving Poverty through Agriculture by 2025











CAADP BR National Teams

- Policy level
- Economic Planning
- Finance
- Health
- Agriculture [all sectors]
 - Agro-dealers
 - Processors
 - Markets







CAADP BR Process



CAADP



THE BIENNIAL REVIEW PROCESS: EVIDENCE-BASED & PEER-DRIVEN

OBJECTIVE

Evaluate country performance towards achieving the CAADP Malabo goals and targets by 2025

1st Biennial Review (2017) **2nd Biennial Review** (2019)

7 thematic areas

23 performance - categories

43 indicators

7 thematic areas

→ **24** performance categories

→47 indicators

3rd Biennial Review (2021)

7 thematic areas

24 performance categories

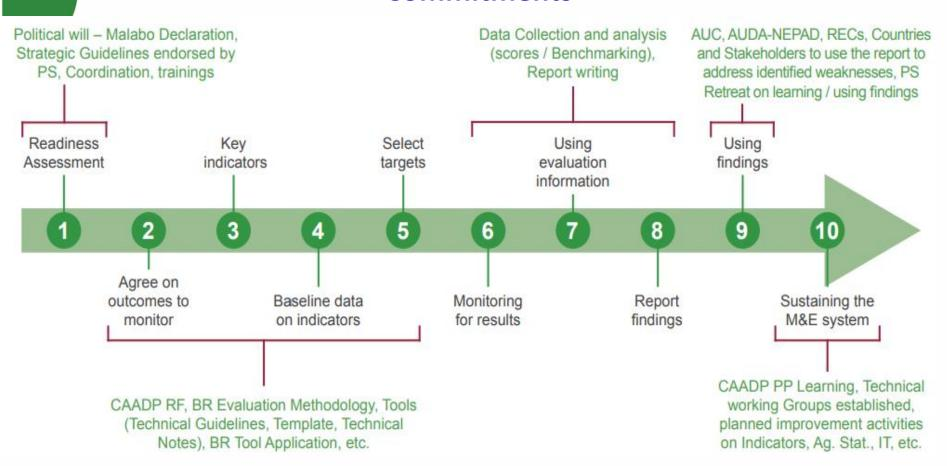
+2)→49 indicators







Step Results-Based Monitoring for achieving the Malabo Commitments



Source World Bank and University of Bern 2018











CAADP



3rd CAADP Biennial Review Report

2 0 1 5 - 2 0 2 1



The Biennial Review Report of the African Union Commission on the Implementation of the Malabo Declaration on Accelerated Agricultural Growth and Transformation for Shared Prosperity and Improved Livelihoods.

Assembly Decision (Assembly/AU/2(XXIII)) of June 2014







SADC Performance

PERFORMANCE AND SCORECARDS

7A. Individual Member States Performance Score Cards

Country overall progress for implementing the Malabo Declaration for Agriculture transformation in Africa

Against the 2021 benchmark of 7.28 out of 10, which is the minimum score for a country to be on track towards achieving the CAADP Malabo goals and targets by 2025, countries whose score appears in "green" are ON TRACK, countries whose score appears in "blue" are PROGRESSING WELL (score of 5 or greater out of 10 but less than the benchmark), while countries whose score appears in "red" are NOT. ON TRACK. The arrows with percentages indicate the progress made by the country between the second (2019) and the third (2021) biennial review cycles.

Algeria	Angola	Benin	Botswana
1.47	3.77 +-21 %	4.78 +-17 %	4.95 + 48 %
Burkina Faso	Burundi	Cabo Verde	Cameroon

Central African	Rep.
2.61 +-11	%

3.88	+-0.3 %

5.20 + 2%

5.63 + 19

4.55 + 6%

4.58 + 9%

Mauritius

São Tome & Príncipe

Biennial Report to the AU Assembly on Implementing the June 2014 Malabo Declarat The 3rd Report to the February 2022 Assem









Summary of BR Results

- The overall average score for the region is 4.11, which indicates that the region is not on track in meeting the CAADP/ Malabo commitments when assessed against the 7.28 benchmark for 2020.
- This also represents a 3.5% decline in performance when compared to the 2019 BR for the region.
- Among the eleven (11) Member States, none is on track which represents a 66.7% decrease from the number of Member States that were on track in the inaugural BR but represents no change from the 2019 BR.







Acknowledgments









































